South Coast Economic Overview:

Coos Countv

December 2023 Data

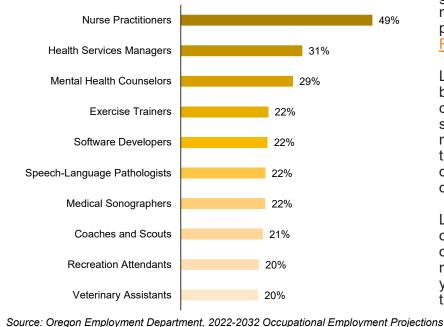


Quality Information, Informed Choices Labor Market Information

www.QualityInfo.org

Special Topic: 10-Year Employment Projections





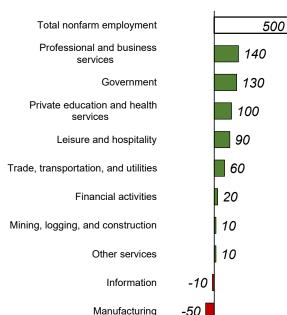
This month's special graph looks at the fastest growing jobs in Southwestern Oregon over the next decade. Explore the data on nearly 800 occupations for yourself with our Occupational Profiles Report tool.

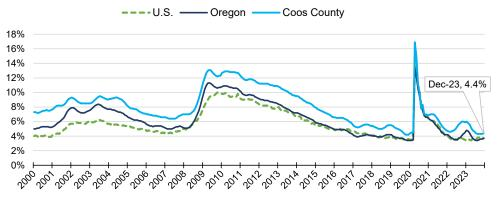
Looking at the data this way, the list is dominated by emerging careers in the fast-growing health care field, such as nurse practitioners. Some personal services, recreation and tech occupations make the cut as well. Training requirements varythree of the roles typically require an associate's degree or less, and three a master's or doctoral degree.

Limiting the list to those occupations that employ over 50 to begin with cuts out several emerging occupations but better represents local hiring needs. In the broader list on our projections page, you'll find fast-growth roles available at a variety of training and education levels .

Unemployment Rate at 4.4%

- Unemployment rate December 2022 was 5.9%
- Unemployment rate remained little changed since July





Industry Employment Change: Dec. 2022 to Dec. 2023

Coos County adds 500 jobs over the year

Detailed December Employment Press Release

Source: Oregon Employment Department, LAUS

QualityInfo.org: Your source for the latest economic data, high-

Explore more on Southwestern Oregon's economy here: Southwestern Oregon: The Latest Research

Source: Oregon Employment Department, CES

South Coast Economic Overview:

Curry County

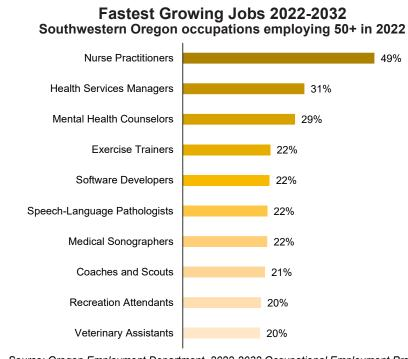
December 2023 Data



Quality Information, Informed Choices Labor Market Information

www.QualityInfo.org

Special Topic: 10-Year Employment Projections



This month's special graph looks at the fastest growing jobs in Southwestern Oregon over the next decade. Explore the data on nearly 800 occupations for yourself with our Occupational Profiles Report tool.

Looking at the data this way, the list is dominated by emerging careers in the fast-growing health care field, such as nurse practitioners. Some personal services, recreation and tech occupations make the cut as well. Training requirements varythree of the roles typically require an associate's degree or less, and three a master's or doctoral degree.

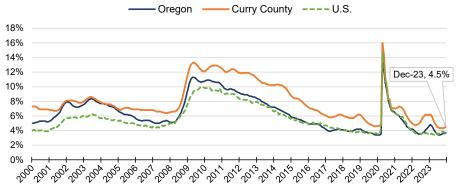
Limiting the list to those occupations that employ over 50 to begin with cuts out several emerging occupations but better represents local hiring needs. In the broader list on our projections page, you'll find fast-growth roles available at a variety of training and education levels.

Source: Oregon Employment Department, 2022-2032 Occupational Employment Projections

Unemployment Rate at 4.5%

Source: Oregon Employment Department, CES

14% Unemployment rate December 2022 12% was 6.1% 10% 8% 6% More info on unemployment 4% 2% 0% -30 Total nonfarm employment Trade, transportation, and 40 utilities Government 20 Other services 20 Leisure and hospitality 10 Information 10 Private education and health -10 services Professional and business -10 services **Financial activities** -20 Manufacturing Mining, logging, and construction



Source: Oregon Employment Department, LAUS

Industry Employment Change: Dec. 2022 to Dec. 2023

Curry County lost 30 jobs over the year

Detailed December Employment Press Release

Henry Fields—Workforce Analyst for Southern Oregon Henry.L.Fields@employ.oregon.gov (541) 359 - 9178

QualityInfo.org: Your source for the latest economic data, highlights, and analysis.

Explore more on Southwestern Oregon's economy here: Southwestern Oregon: The Latest Research

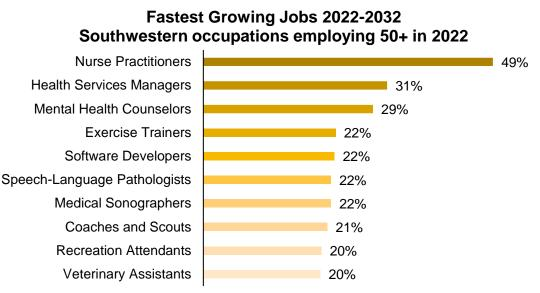


Quality Information, Informed Choices Labor Market Information www.QualityInfo.org

Henry Fields Workforce Analyst serving Lane and Douglas counties (541) 359-9178 Henry.L.Fields@employ.oregon.gov

DOUGLAS COUNTY ECONOMIC INDICATORS January 2024

Graph of the Month: Many health care careers are projected to be among the fastest-growing occupations in Southwestern Oregon in the next decade. Some tech and recreation careers are represented as well. Training requirements vary, but 7 of the 10 on this list typically require a bachelor's or more.



Source: Oregon Employment Department, 2022-2032 Occupational Employment Projections

Notable Over-the-Year Employment Changes

December 2022 to December 2023

Financial Activities: **70** (+5%) Private Education and Health Services: 340 (+5%)

Manufacturing: -80 (-2%) **Professional and Business Services**: -140 (-4%)

All Industries: 320 (+1%)

Employment change from February 2020 (seasonally adjusted):

-310 (-1%)

Source: Oregon Employment Department Current Employment Estimates

News and Articles

Quality Info: 10-Year Occupational Projections Show Broad-Based Job Opportunities Statewide by Sarah Cunningham

QualityInfo: Oregon's Aging Workforce by Industry and County in 2022 by Gail Krumenauer

Oregon Office of Economic Analysis Blog: 2024 Outlook: Oregon Economy

Latest Douglas **County Economic** Data

Unemployment rate: 4.5% (seasonally adjusted)

Change from previous year: <u>-1.5 pct. points</u>

Percent of Douglas County workers 55 and older in 2022: 27%

Percent 55 and older in Oregon: 24%

Business highlights: new openings, closings & hiring events

- New Firm: High Priestess Piercing & Tattoo opened in Roseburg.
- Closure: Henry Estate ٠ Winery, a tasting room and vineyard in Roseburg, closed.
- New Firm: Cattle Dogs, an indoor golf facility, opened in Roseburg.

QualityInfo.org: your source for the latest economic data. highlights and analysis

Twitter

Manage your subscriptions to this newsletter and other data releases on our subscription page.