## **South Coast Economic Overview:**

**Coos County** 

November 2023 Data



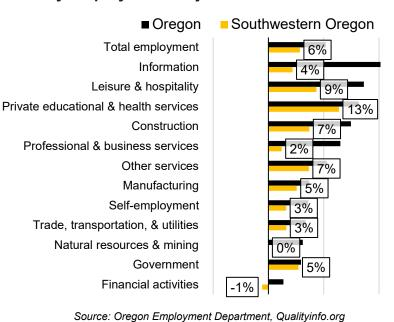
Quality Information, Informed Choices

## **Labor Market Information**

www.QualityInfo.org

## **Special Topic: 10-Year Employment Projections**

#### **Industry Employment Projections 2022-2032**



The Employment Department just released its newest 10-year job projections for Oregon and its regions. For a statewide look at highlights, see this article on 10-year job projections from Projections Economist Sarah Cunningham or dig into the local data for yourself.

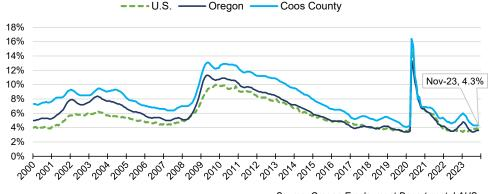
Industry growth in Southwestern Oregon is projected to be slower than statewide, particularly in information and professional and business services. Only one major industry (financial activities) is projected to decline.

Keep in mind that even in slow growth or declining industries there will still be many job openings due to replacement, which make up the vast majority of vacancies in all industries.

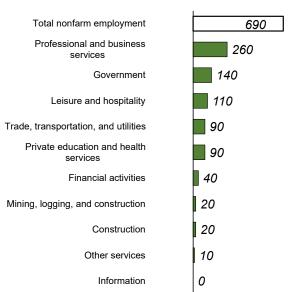
 Unemployment rate November 2022 was 5.6%

**Unemployment Rate at 4.3%** 

 Unemployment rate remained little changed since August



Source: Oregon Employment Department, LAUS



## Industry Employment Change: Nov. 2022 to Nov. 2023

Coos County adds 690 jobs over the year

Detailed November Employment Press Release

## Henry Fields—Workforce Analyst for Southern Oregon

Henry.L.Fields@employ.oregon.gov (541) 359 - 9178

**QualityInfo.org:** Your source for the latest economic data, highlights, and analysis.

Explore more on Southwestern Oregon's economy here: Southwestern Oregon: The Latest Research

Manufacturing

## South Coast Economic Overview:

**Curry County** 

November 2023 Data



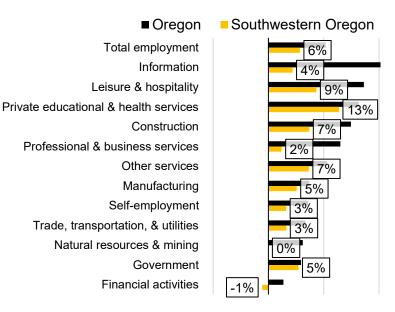
Quality Information, Informed Choices

## Labor Market Information

www.QualityInfo.org

### **Special Topic: 10-Year Employment Projections**

## **Industry Employment Projections 2022-2032**



Source: Oregon Employment Department, Qualityinfo.org

The Employment Department just released its newest 10-year job projections for Oregon and its regions. For a statewide look at highlights, see <a href="mailto:this article on 10-year job projections">tions</a> from Projections Economist Sarah Cunningham or <a href="mailto:dig into the local data">dig into the local data</a> for yourself.

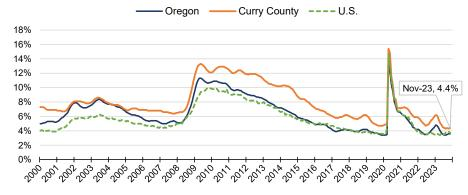
Industry growth in Southwestern Oregon is projected to be slower than statewide, particularly in information and professional and business services. Only one major industry (financial activities) is projected to decline.

Keep in mind that even in slow growth or declining industries there will still be many job openings due to replacement, which make up the vast majority of vacancies in all industries.

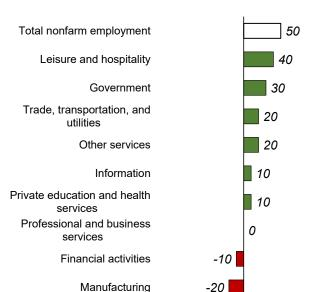
## **Unemployment Rate at 4.4%**

 Unemployment rate November 2022 was 5.7%

More info on unemployment



Source: Oregon Employment Department, LAUS



## Industry Employment Change: Nov. 2022 to Nov. 2023

Curry County adds 50 jobs over the year

Detailed November Employment Press Release

## Henry Fields—Workforce Analyst for Southern Oregon

Henry.L.Fields@employ.oregon.gov (541) 359 - 9178

**QualityInfo.org**: Your source for the latest economic data, highlights, and analysis.

Explore more on Southwestern Oregon's economy here: Southwestern Oregon: The Latest Research

Source: Oregon Employment Department, CES

Mining, logging, and construction



Quality Information, Informed Choices

## Labor Market Information

www.QualityInfo.org

#### **Henry Fields**

Workforce Analyst serving Lane and Douglas counties (541) 359-9178

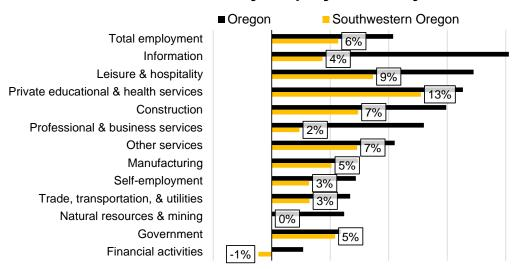
Henry.L.Fields@employ.oregon.gov

## **DOUGLAS COUNTY ECONOMIC INDICATORS**

## December 2023

**Graph of the Month:** The Employment Department just released its newest 10-year job projections for Oregon and its regions. Industry growth in Southwestern Oregon is projected to be slower than statewide, particularly in information and professional and business services.

## 2022-2032 Industry Employment Projections



Source: Oregon Employment Department, Qualityinfo.org

## Notable Over-the-Year Employment Changes November 2022 to November 2023

November 2022 to November 2023

Financial Activities: 80 (+6%)

**Private Education and Health Services: 310** 

(+5%)

**Retail Trade**: -70 (-1%)

Manufacturing: -120 (-3%)

All Industries: 200 (+1%)

Employment change from February 2020 (<u>seasonally adjusted</u>):

**-470** (-1%)

Source: Oregon Employment Department Current Employment Estimates

## **News and Articles**

Quality Info: Douglas County's Per Capita Personal Income Decreased in 2022 by Brian Rooney

QualityInfo: Diversity in the Health Care Workforce by Henry Fields

Oregon Office of Economic Analysis Blog: 2023 Oregon Population, Census Edition

# Latest Douglas County Economic Data

Unemployment rate: <u>4.5%</u> (seasonally adjusted)

Change from previous year: -1.5 pct. points

Per capita personal income change, 2021-2022: -\$903 (-1.8%)

Percent of personal income from transfers vs.

U.S.: <u>36% vs. 18%</u>

Business highlights: new openings, closings & hiring events

- Closure: Old 99
   Brewing Co. and Loggers Pizza in Roseburg closed.
- Closure: Kentucky Fried Chicken/Long John Silver's in Roseburg closed.
- New Firm: Elk Creek Glass, a glass blowing studio, opened in Elkton.

<u>QualityInfo.org</u>: your source for the latest economic data, highlights and analysis



## Twitter

Manage your subscriptions to this newsletter and other data releases on our <u>subscription</u> page.